

# From Confusion to Clarity: Six Simple Strategies to Make Math Meaningful, Memorable and Filled with Joy















## 1 - 3 8





$$\frac{8}{8} - \frac{3}{8} = \frac{5}{8}$$



#### Word Problems

In the four containers, there are 17 crayons, 7 crayons, 11 crayons and 5 crayons. If the crayons were rearranged so that each container had the same number of crayons, how many crayons would be in each container?

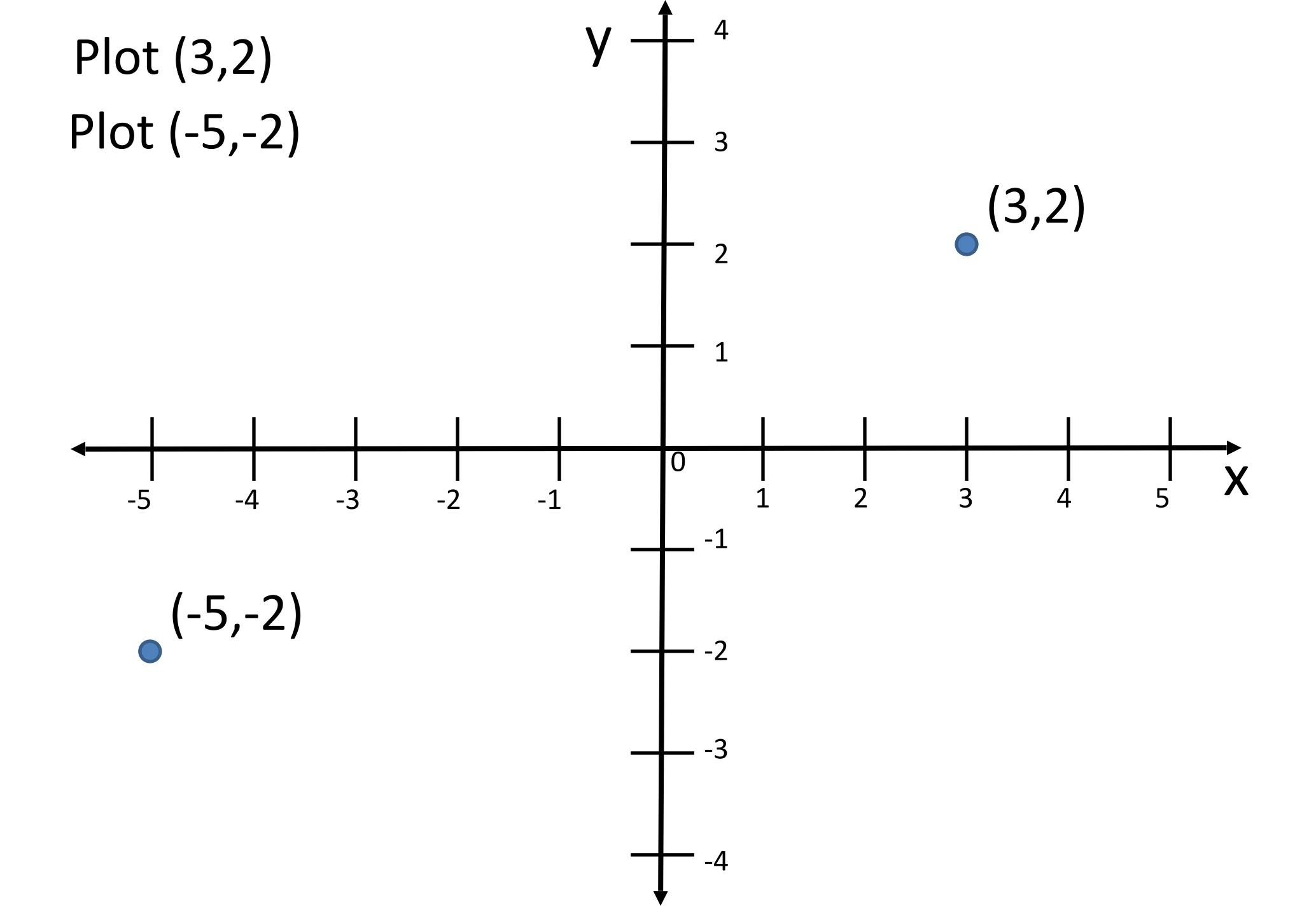






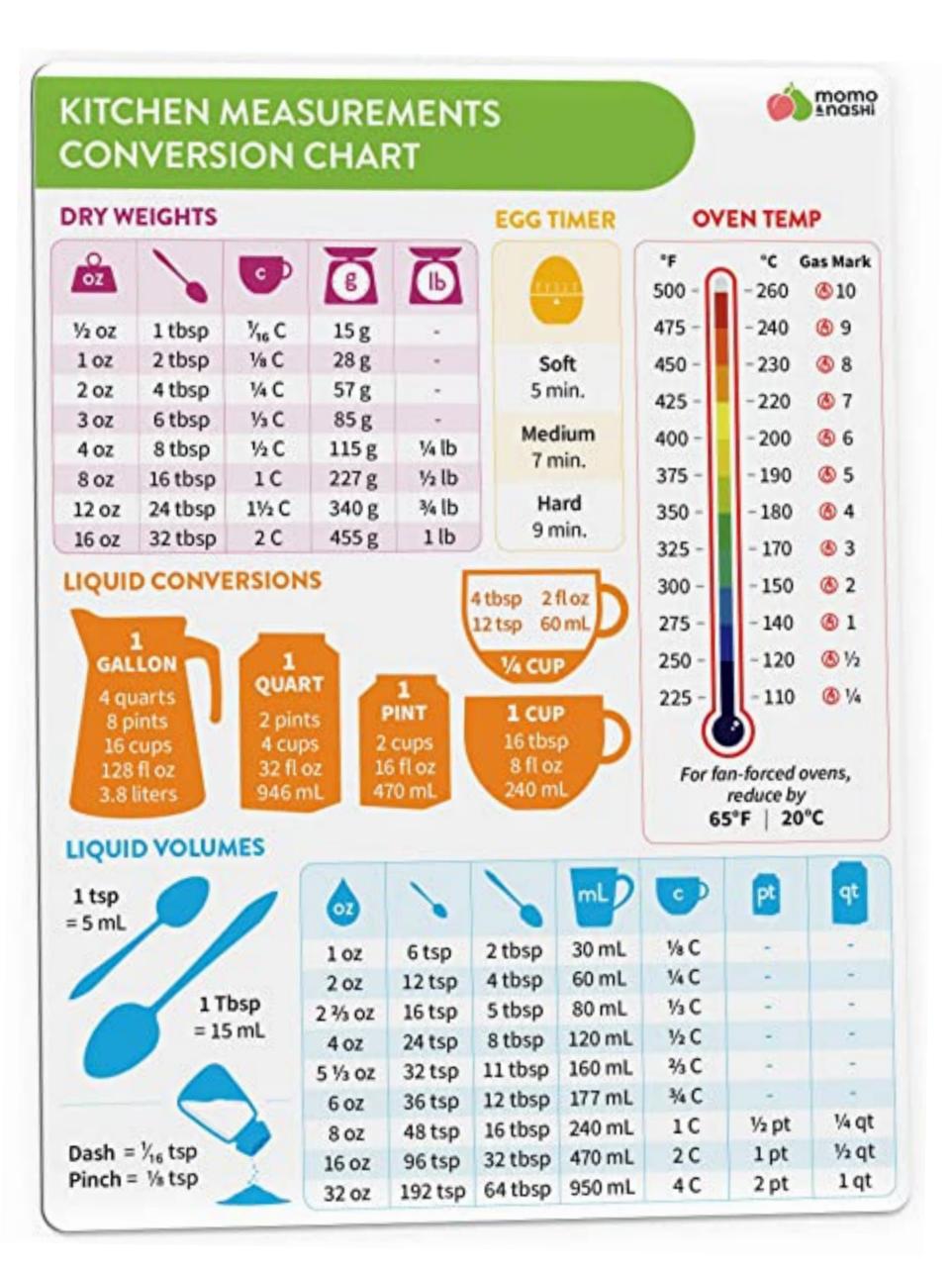




















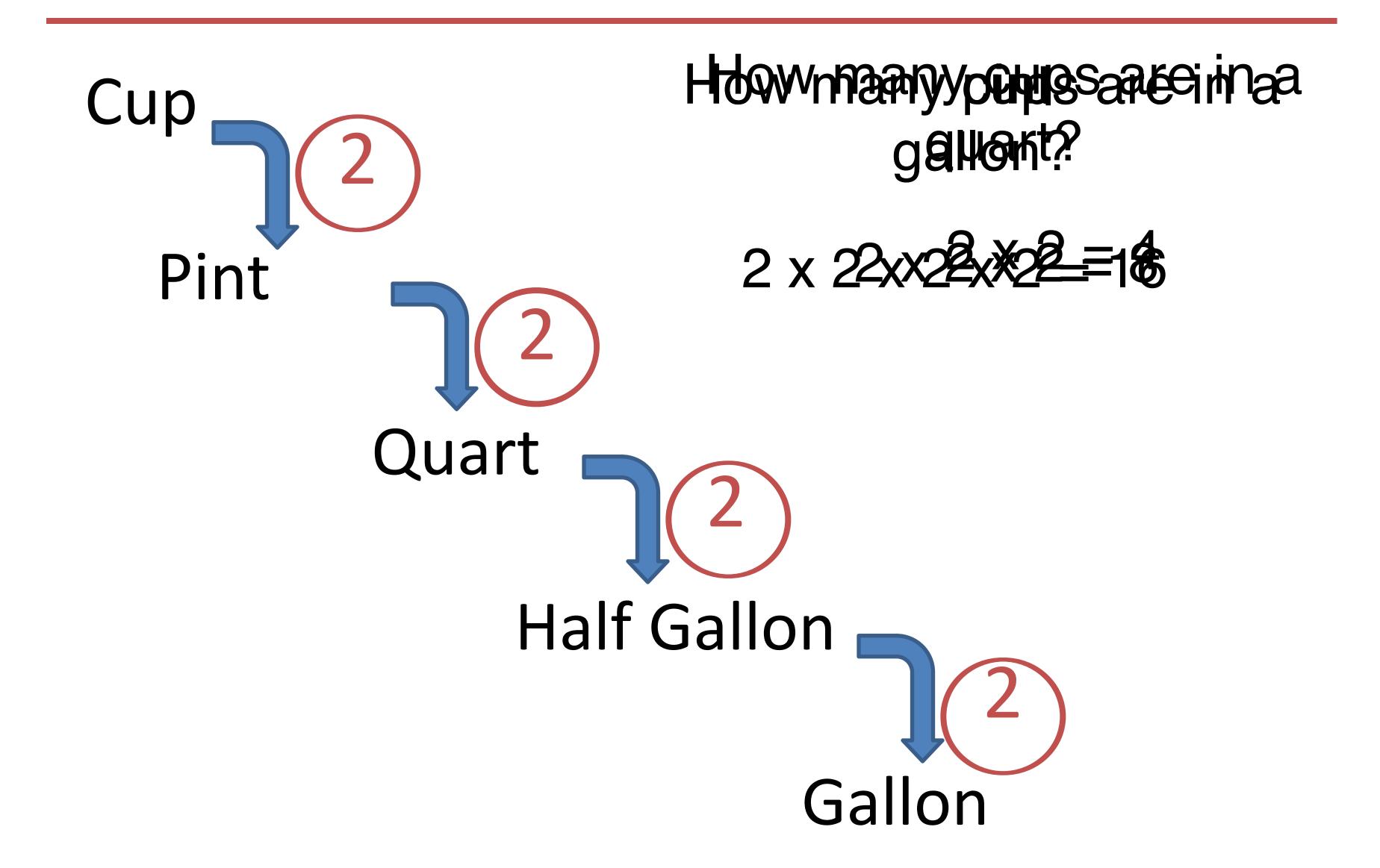









### Liquid Measurement







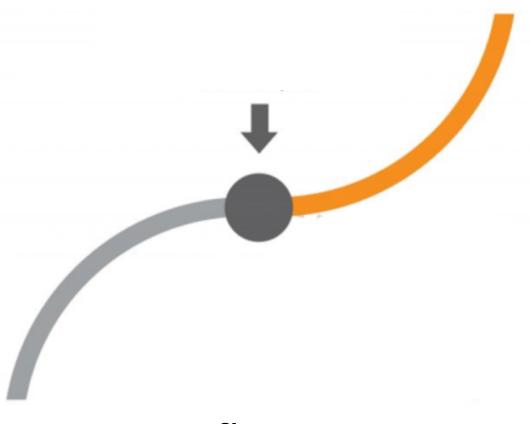






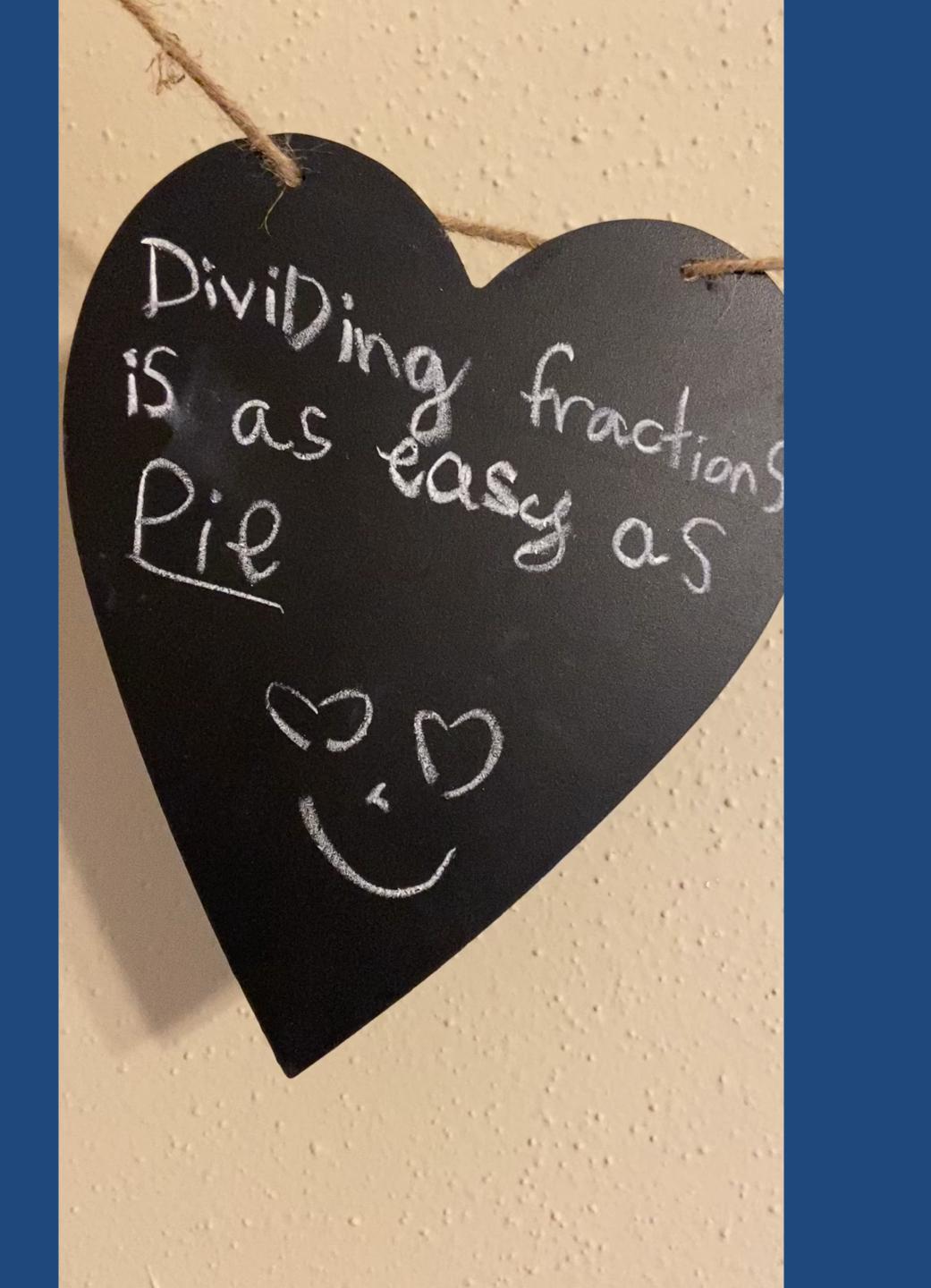






Inflection







# NICOLEISM

What's the name of the game?

To get x by itself

How do you get X by itself?

Do the opposite

But this is
America...
you have to
be fair!

What you do to one side, you have to do to the other



#### Let's Learn Algebra

$$2x + 4 = 10$$

$$-4 - 4$$

$$2x = 6$$

$$2 = 3$$



#### Let's Learn Algebra

$$5x - 6 = 19$$
 $+6 + 6$ 

$$5x = 25$$
 $5$ 
 $x = 5$ 





#### **Geometry Formulas**

Perimeter			
Square	P = 4s		
Rectangle	P = 2(l+w)		

Circumference			
Circle	$C = 2\pi r$		

Area				
Square	$A = s^2$			
Rectangle	A = hv			
Triangle	$A = \frac{1}{2}bh$			
Trapezoid	$A = \frac{1}{2}(b_1 + b_2)h$			
Circle	$A = \pi r^2$			

Surface Area			
Cube	$SA = 6s^2$		
Cylinder	$SA = 2\pi rh + 2\pi r^2$		
Cone	$SA = \pi r l$		
Sphere	$SA = 4\pi r^2$		

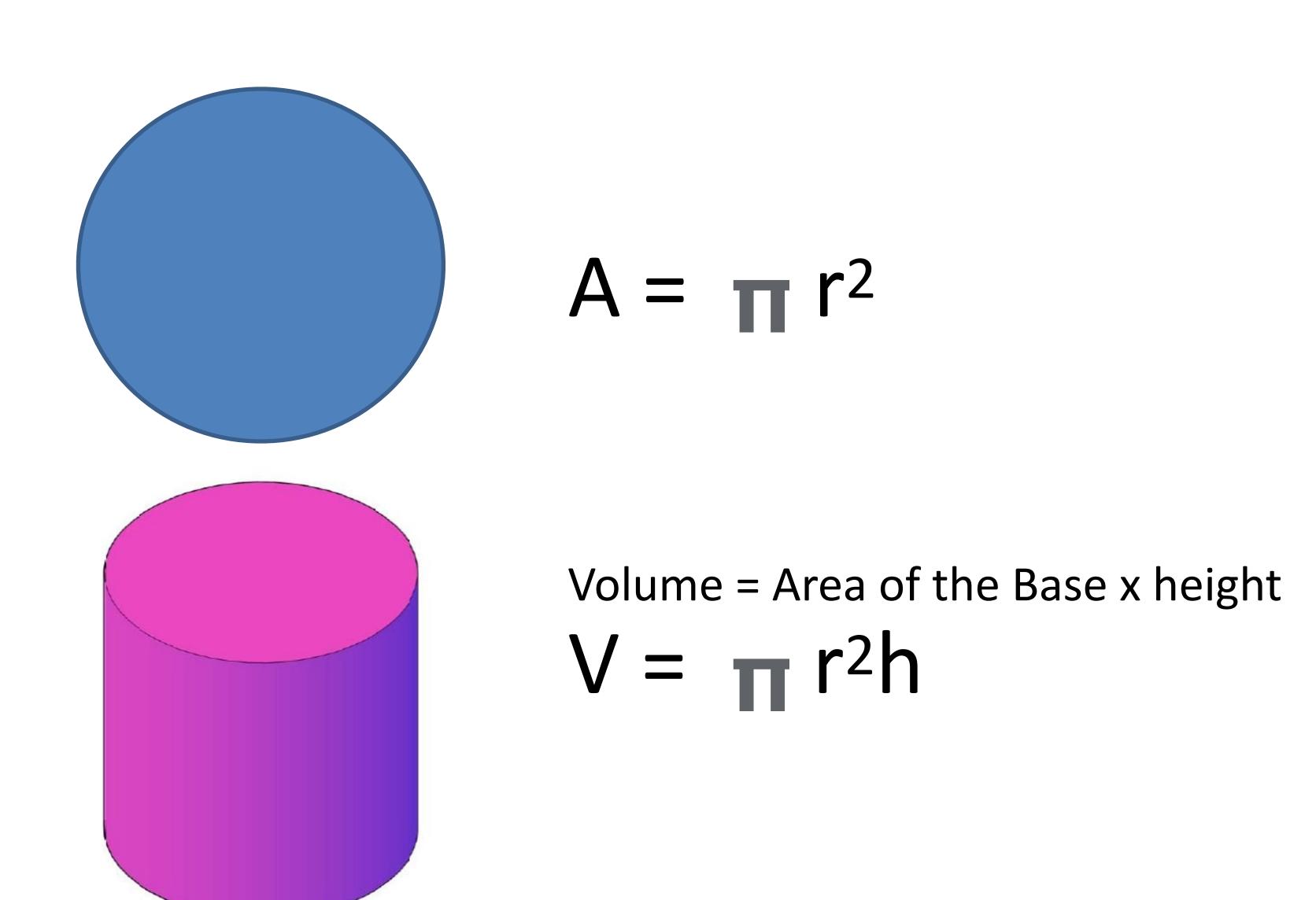
Volume		
Cube	$V = s^3$	
Cylinder	$V = \pi r^2 h$	
Cone	$V = \frac{1}{3}\pi r^2 h$	
Sphere	$V = \frac{4}{3}\pi r^3$	








### Finding Volume

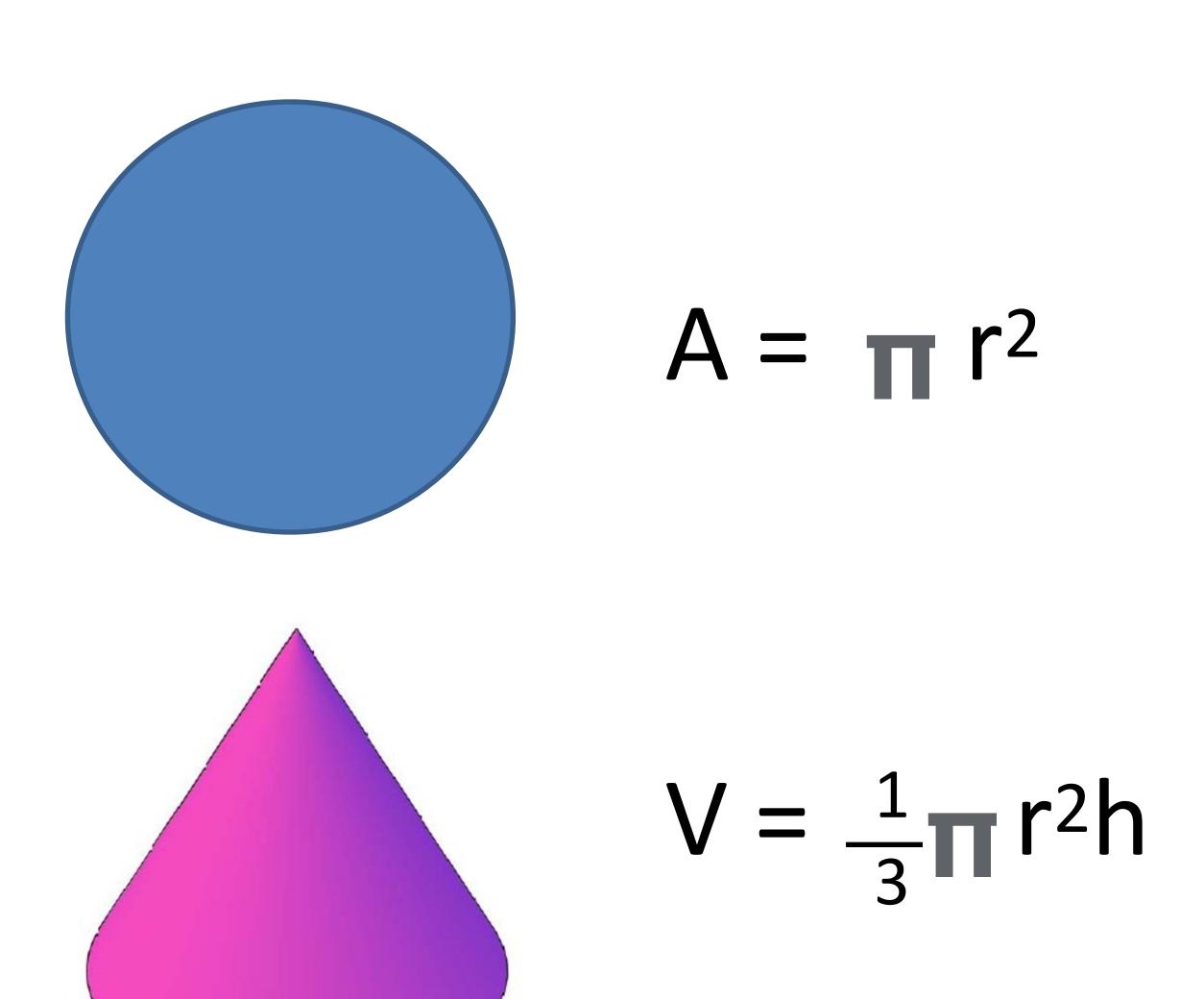








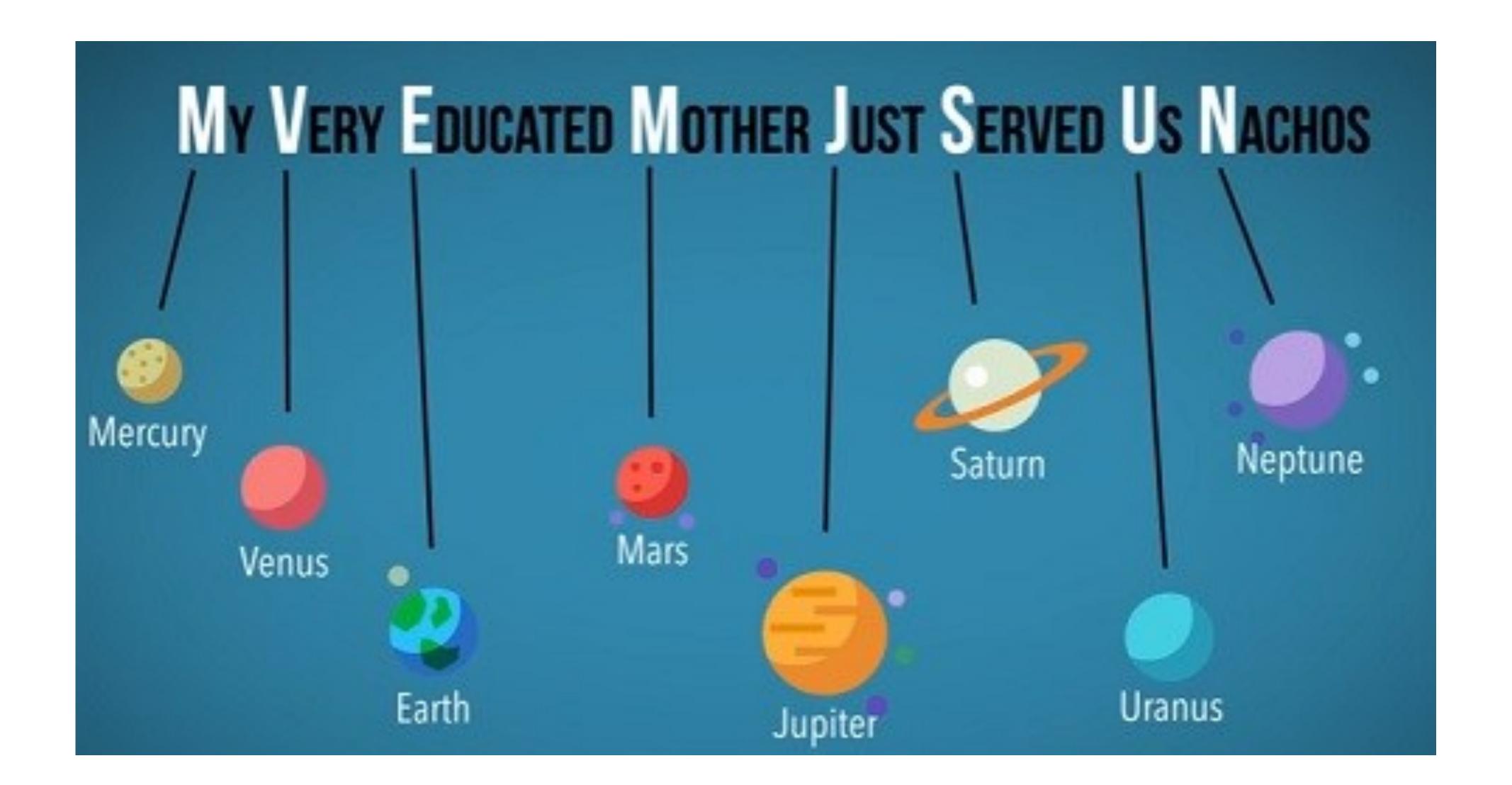
### Finding Volume













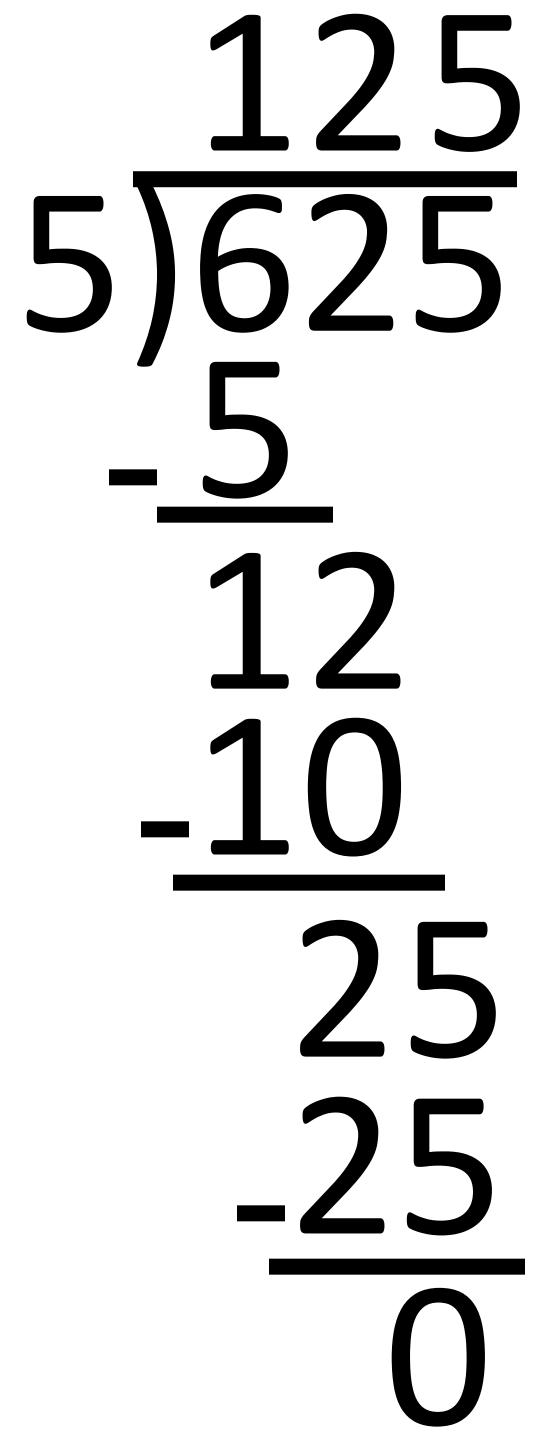
Divide
Multiply
Subtract
Bring Down





Don't Make Slime Blue







# 3 Common Mistakes Parents Make



#### The Momentum Musher





### The Explainerator





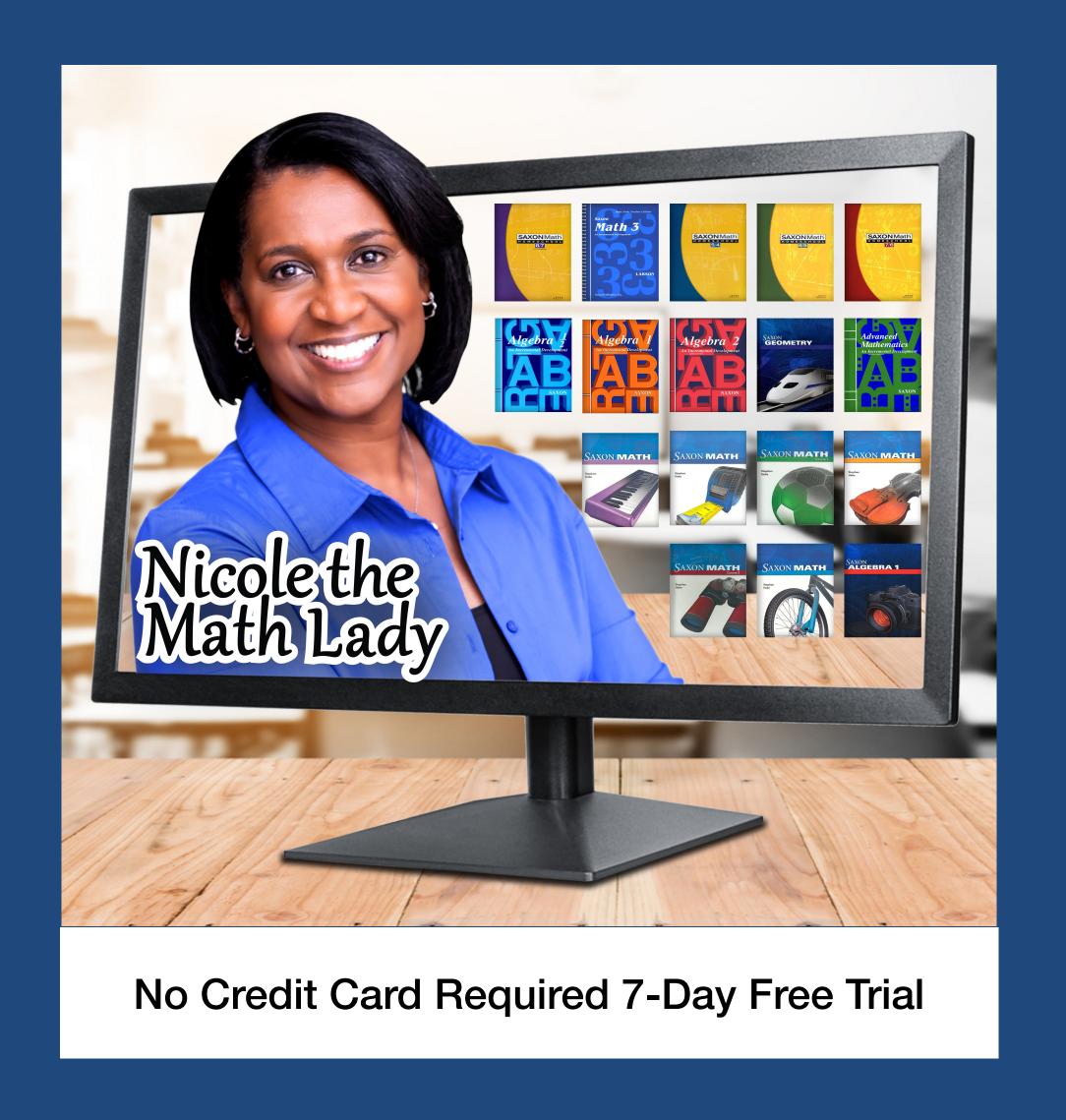
#### The Tower Tumbler





# Do What You Do Best and Outsource the Rest!



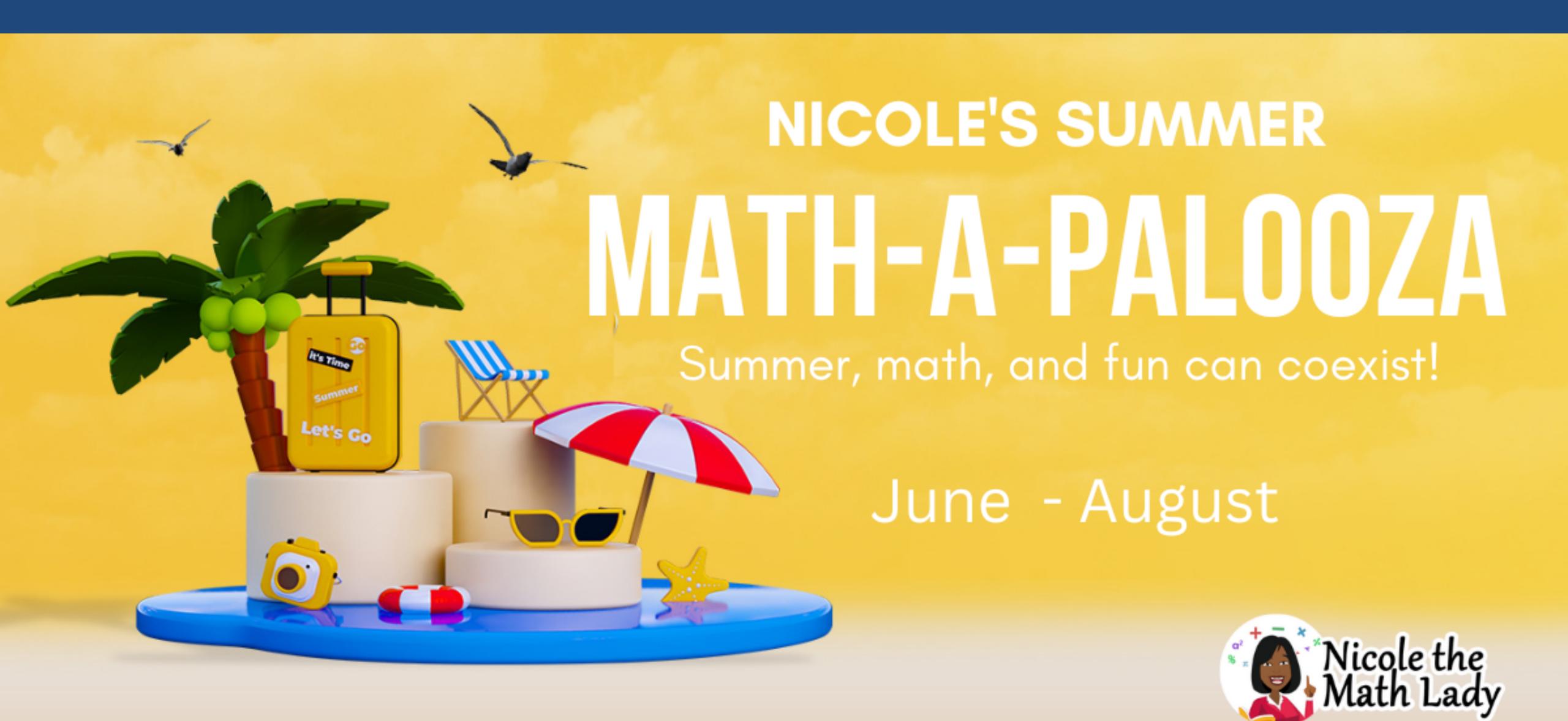


 Saxon Math Videos and Grading

Singapore Math Grading
 Videos and Online Grading
 (Videos Coming This
 Summer/Fall)

 Annual Membership start at \$59





Learn Addition &
 Subtraction Math
 Facts in 60 days

Learn Multiplication
 & Division Facts in 90
 days

• \$21.99 for a single student









#### Mastery Bank Recommended Topics by Textbook

		Recommended skills to have if you will be entering								
Topic	Sub Topic	Saxon 5/4 or Intermediate 5	Saxon 6/5 or Intermediate 5	Saxon 7/6 or Course 1	Saxon 8/7 or Course 2	Algebra 1/2 or Course 3	Algebra 1	Algebra 2	Geometry	Ad
Time	Reading Time on a Clock on the 5 or 10 minute mark	Χ	X	Х	Х	Х	Х	Х	Х	
	Reading Time on a Clock	Χ	Х	Х	Х	Х	Х	Х	Х	
	Whole Numbers on a Number Line	Χ	Х	Х	Х	Х	Х	Х	Х	
Normalis and O	Comparing Whole Numbers	Χ	X	Χ	Х	Х	Х	Х	Х	
Numbers & Properties	Properties of Operations (Commutative, Distributive, Associative, Identity)				Х	X	X	X	х	
	Complete the Sequence		X	Χ	Х	Х	Х	Х	Х	
	The Hundreds Place	Χ	X	Χ	Х	Х	Χ	Х	Х	
Dlace Value	Numbers up to 999	Χ	X	Х	Х	Х	Х	Х	Х	
Place Value	Numbers up to the Hundred Thousands		X	Χ	X	X	Χ	Х	X	
	Numbers up to the Hundred Millions		X	Χ	X	X	Χ	Χ	Х	
	Rounding Numbers to the Nearest Ten	Χ	X	Χ	Х	X	Χ	Χ	Х	
	Rounding Numbers to the Nearest Hundred		X	X	Х	X	Χ	X	Х	
Rounding	Rounding Numbers to the Nearest Thousand		X	X	Х	X	Х	Χ	Х	
Rounding	Rounding Numbers to the Nearest Million, Billion and Trillions			Χ	Х	Х	Χ	Χ	Х	
	Estimating Addition and Subtraction Answers		X	Χ	Х	X	Х	X	Х	
	Estimating Multiplication and Division Answers		X	Х	Х	Х	Х	Х	Х	
	Addition with Two Digits - No Regrouping	X	X	X	Х	Х	Х	X	Х	
Addition	Addition with Two Digits - Some Regrouping	Χ	X	Χ	Х	Х	Х	X	Х	
	Addition with Three Digits - No Regrouping	Χ	X	X	Х	Х	Х	Х	Х	
	Addition with Three Digits - Some Regrouping	X	X	X	Х	Х	Х	Х	Х	
	Addition with More Than Three Digits	Χ	X	X	Х	X	Х	X	X	
Subtraction	Subtraction with Two Digits - No Regrouping	X	X	Χ	Х	Х	Χ	X	α <sup>2</sup> % π	÷
	Subtraction with Two Digits - Some Regrouping	X	X	X	Х	X	Х	X	)	
	Subtraction with Three Digits - No Regrouping	Χ	X	X	Х	X	Χ	X		
	Subtraction with Three Digits - Some Regrouping	Y	Y	Y	Y	Y	Y	Y	Y	



